

PROSPERO®

FINANCIAL REPORTING, BUDGETING & ANALYSIS



- Prospero is an all-in-one software solution for Reporting, Budgeting and Forecasting with easy transition & replacement for Microsoft FRx®, Management Reporter® (MR) and Forecaster®. Save time & money! FRx/MR report conversions into Prospero & Forecaster data migrations!
- MSX Group is the original team who developed, implemented and supported Microsoft FRx, Forecaster and Mgt Reporter the last 27 years while working at FRx/MSFT/MSX; MSX Group has helped train, implement and support over 15,000 users since 1995.
- Derek Krebs has done over 300 client Implementations spanning 27 years on reporting & budgeting applications; first 15 years Consulting at Microsoft working strictly on Budgeting & Reporting Software and the last12 years with the MSX Group.



YOUR EXPERT RESOURCES FOR FINANCIAL REPORTING, BUDGETING AND ANALYSIS



Derek Krebs Sr Consultant Derek.Krebs@msxgroup.com Info@msxgroup.com PROSPERO is a financial REPORTING and BUDGETING solution allowing organizations to quickly and accurately generate their financial statements and budgets or forecasts in one easy-to-use program:

- Financial Reporting
- Budgeting and Forecasting
- Interactive Charts and Graphs
- Dynamic Drilldown to Account and Transaction Level Details
- Migration Available from Management Reporter,
 FRx and Forecaster



REPORTING

- Build and generate your financial statements:
 - Income Statements
 - Balance Sheet Statements
 - Cash Flow Statements
 - Trial Balance Statements
- Include Account and Transaction Details
- Built-in Dynamic Charts & Graphs



Income Statement
July 2018

	Actuals	Budget	\$ Var.	% Var.
Revenue				
Sales	1,381,504	1,443,267	(61,763)	(4.28%)
Sales - Intercompany	601	0	601	0.00%
Sales Returns	(14,359)	(13,334)	(1,025)	7.69%
Sales Discounts	(47,859)	(37,558)	(10,301)	27.43%
Net Revenue	1,319,887	1,392,375	(72,488)	(5.21%)
Cost of Goods Sold	927,066	942,197	(15,131)	(1.61%)
Gross Profit	392,821	450,178	(57,357)	(12.74%)
Gross Profit %	29.76%	32.33%	(2.57%)	(7.95%)
Expenses				
Exempt Salaries	156,333	129,163	27,170	21.04%
Non-Exempt Salaries	0	4,300	(4,300)	(100.00
Bonus	43,722	29,704	14,018	47.19%
Overtime	0	56	(56)	(100.00
Workers' Compensation	483	917	(434)	(47.36%)



Prospero uses interchangeable and reusable definitions when building Reports and Budget templates: 1) Lines, 2) Columns, 3) Trees

Rows defined in Row Definition Fabrikam Works, Inc.

Income Statement
San Francisco Region
oths Ending Wednesday, A

For the Eight Months Ending Wednesday, August 31, 2011

Fabrikam	-		7			•1	١.				
	н	а	п	v	۳	1	k	я	۲	n	п
INCORFORATED									_		

Departmental type reports from Tree Definition

Re				-
	·	or	""	
		•		•

Sales Returns Sales Discounts

Net Sales

Cost of Goods Sold

Gross Margin

Operating Expenses

Salaries and Wages
Office Expense
Rent Expense
Travel Expense

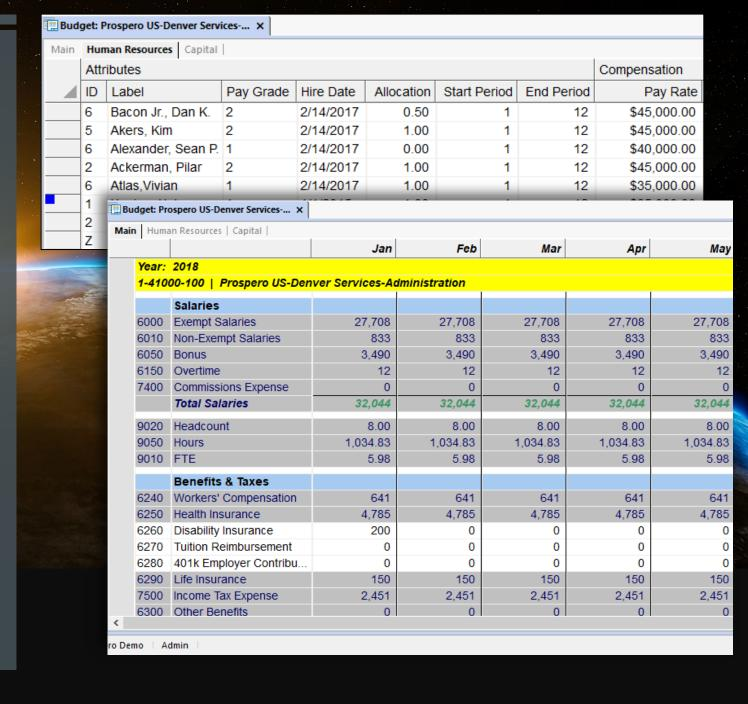
Total Operating Expenses Net Income From Operations

August	YTD		
285,652	2,185,635		
5,241	30,194		
17,468	132,870		
262,943	2,022,571		
173,379	1,318,795		
89,564	703,776		
41,728	318,607		
8,548	65,259		
6,076	46,387		
5,499	41,991		
61,851	472,244		
27,712	231,531		

Column Content from Column Definition

BUDGETING

- Spreadsheet-style User Input Screens
- Detail Input Screens for Human Resources and Capital
- Line Item Details
- Notes
- Instant Consolidation





Prospero vs Management Reporter, FRx and Forecaster

	Current Challenge	Prospero Solution
1. New Features & Development	Microsoft FRx, Forecaster & Management Reporter are no longer being developed and will not be supported by future GL releases.	Prospero receives ongoing development with bug fixes and new features added regularly for current and future GL releases.
2. Security Setup	Security is scattered across multiple applications (Report Designer, Forecaster, Report Library folders, separate Trees and Tree units).	Prospero offers a centralized security model that controls access for all reports and budgets.
3. Security Roles	MR and FRx only have four (4) roles which cannot be modified.	Prospero allows you to define as many roles as you need, and they are all customizable.
4. Application	MR/FRx/FC are two separate applications and processes, each requiring their own setup and maintenance for Lines, Columns, Trees, Reports and Budgeting elements.	Prospero consolidates all definitions into a single application and process so that Lines, Columns and Trees can be shared between reporting and budgeting.
5. Line Set Maintenance	Line maintenance is very difficult, time consuming and error prone when adding new Segment ID's and Accounts.	Prospero offers little-to-no maintenance options using Summary Segments and Accounts and the Expand feature to bring in and display all accounts in a range.
6. Report Output	All MR reports must go directly to the Viewer with no other direct output options.	Prospero offers multiple options including Workspace, Excel, PDF and Printer.



Prospero vs Management Reporter, FRx and Forecaster

	Current Challenge	Prospero Solution
7. Graphing	MR can graph only a single row or column with no drill down. FC has no charts or graph options.	All report data in Prospero may be displayed as charts or graphs and Prospero's graphs and charts provide dynamic drilldown for analysis.
8. Drill Down Order	MR does not allow different drill order unless separate trees and reports are used.	Any report can be changed on the fly to drill into different GL segment order.
9. Report Library	Every report generated is stored in the Library and is available for end users to see.	Only Published Reports are stored in the Library and viewable by end users.
10. Statistics	MR/FRx are read-only applications with no way to store statistics outside of the GL other than Excel spreadsheets.	Prospero has its own data warehouse (included at no extra charge) for storing non-GL data and statistics for reporting and budgeting.
11. User Able to Customize	Existing MSFT products have little to no way to customize based on user preferences.	Prospero has many options to tailor end user experiences, including Quick Launch of common reports, windows settings, toolbars and short cuts, colors, etc.
12. Price	Other 3 rd party software solutions can be pricey with recurring charges and add-ons with long implementations.	Prospero is a fraction of the cost with same robust reporting and budgeting AND short implementation time!



Common Budgeting Challenges with Excel:

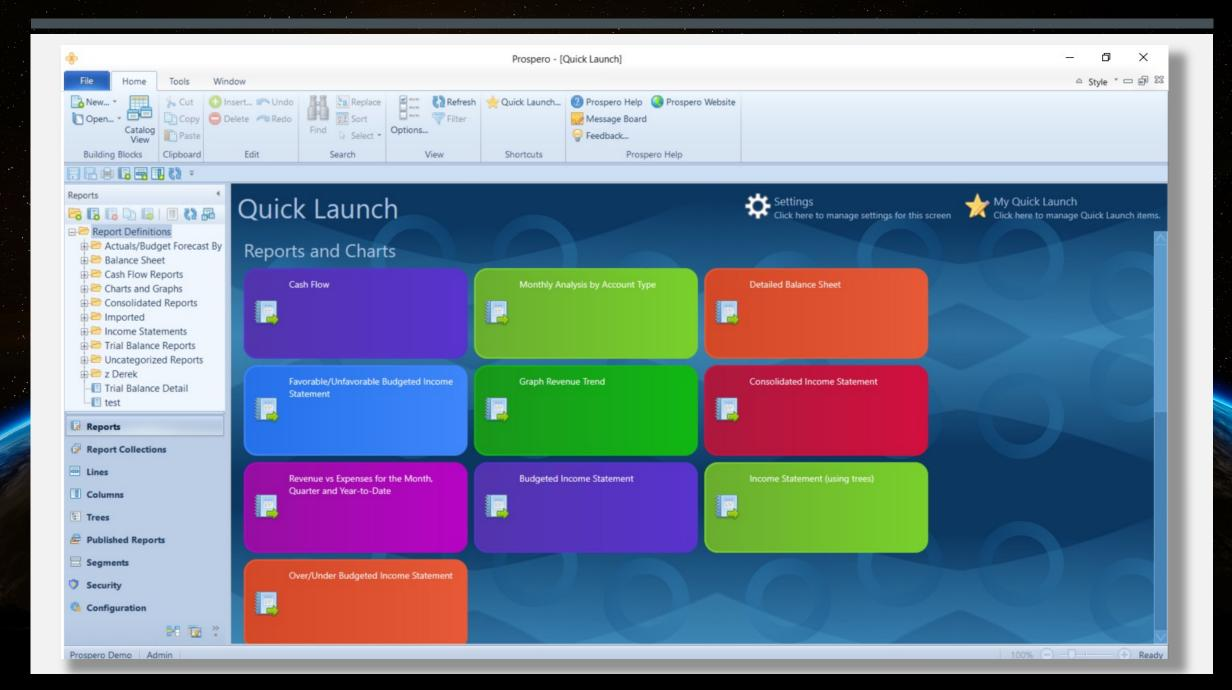
- Too many spreadsheets, formulas, broken links
- Too much time to set up
- Difficult to collaborate without workflow, security and audit trail
- Data integrity, version control, consolidation

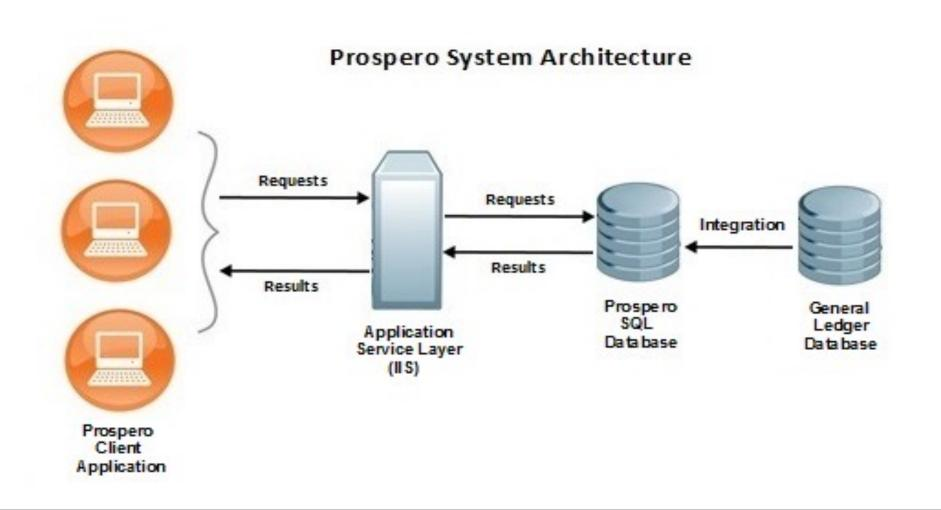


Prospero Solutions:

- Quicker Budgeting Cycle
 - Minimal year-to-year setup
 - No broken links, formulas, or separate, disparate spreadsheets
 - Powerful & easy rollups for quick consolidation or reorganization
- Budget Control
 - Centralized setup stored in database
 - Easy to Use! Microsoft Office navigation, Spreadsheet design







Prospero L	Jser I	License	Ty	pe
------------	--------	---------	----	----

Feature Set	Power User	Standard User	Limited User
Administrative Features and Functions			
Create and manage users and roles	/		
Define user and group rights and permissions	1		
Create and manage segment information	1		
Define organizational setup information	1		
Setup Features and Functions			
Create and maintain report definitions	✓		
Create and maintain budget input definitions	✓		
Create and maintain "building blocks"	/		
Create and manage segment and tree information	✓		
Reporting Features and Functions			
Run reports	/	1	
Publish reports to preserve a 'snap-shot' of data	1	1	
View and annotate published reports	1	1	1
Drill down on reports to view transaction detail	\	1	/
Budgeting Features and Functions			
Input and annotate budget, HR or capital data	✓	/	
Report on budget data	1	1	1
Import / Export Features and Functions			
Import data directly from your GL	/	1	
Extract data from Prospero	1	1	
Perform data integration directly to Prospero from your GL	✓	1	

Prospero Differentiators

- 1. A single application for reporting and budgeting which avoids double the work required when using two separate reporting & budgeting applications.
- 2. <u>FRx and MR Report Conversion!</u> Convert your existing reports! With other products, you must create all reports from scratch which is a HUGE cost and time commitment.
- 3. <u>Migration path from Forecaster</u> to Prospero! Save time and money by not having to recreate your Input Sets and reports from scratch.
- 4. <u>Familiar Building Blocks (Rows, Columns and Trees)</u> that are interchangeable! You do not have to learn a new interface. With Excel-based products, you do not have the ease, visibility and ability to re-use rows, columns and trees in report and budget designs, making ongoing maintenance more difficult and time consuming.
- 5. <u>Purpose-built budgeting with details for HR, Capital, Revenue, Line Items and Audit History</u>. Prospero has built-in features for calculating depreciation, tax withholdings, FICA caps and benefits. You do not have to build from the ground up like other Excel-based budgeting solutions.
- 6. Robust and flexible drill-down and drill order to the account and transaction level that other expensive products do not do as robustly and easily.
- 7. <u>Dynamic charts and graphs</u> with drilldown through all segments/dimensions and able to <u>nimbly change the drill order</u> as needed.
- 8. Report Collections to group and run multiple reports at once.
- 9. Expanded Summary Rows to reduce and/or avoid report maintenance when adding new accounts, locations, departments and other GL segments.
- 10. Easy, graphical <u>segment trees for powerful reporting with little or no maintenance</u> when built using ranges and wildcards. Summary trees offer dynamic drill down power and sub-totaling for reports to help analyze data.
- 11. Data warehouse for GL and Non-GL data, statistics and budgets!
- 12. Our experienced staff has worked with MR/FRx/Forecaster and other BI applications for 20+ years, helping make the transition to Prospero painless.
- 13. <u>Great value and ROI</u>: Do not overpay for software licenses and longer, costlier software implementation services. Prospero is a fraction of the cost of competitors in BOTH license fees and implementation time and cost.
- 14. There is a FREE trial version of Prospero using your data, reports and budgets to help you evaluate the power, ease and economical migration from MR/FRx/Forecaster to Prospero!

RECAP

REPORTING

- Report Definitions
- Easy Analysis with Changeable Drill-Down Order
- Dynamic Charts and Graphs
- Published Reports
- Report Collections
- Generate Directly to Excel, PDF or Printer

BUDGETING

- Main Input Screen
- Line Item Details
- Annotations
- Account History
- Human Resource Budgeting
- Capital Budgeting
- Instant Consolidation

Migration Options Available for Management Reporter, FRx and Forecaster. Save Time & Money. Don't Start from Scratch.



THANK YOU for Attending!!! Questions & Answers and Next Steps


Email to:

- Ask follow up questions or requests for more information
- Schedule a 1-on-1 Prospero demo
- Sign up for free trial version of Prospero either with demo database or using sampling of your company's data/reports/budgets that most existing Prospero customers took advantage of before transitioning



YOUR EXPERT RESOURCES FOR FINANCIAL REPORTING, BUDGETING AND ANALYSIS

Derek Krebs Derek.Krebs@MSXGroup.com



PROSPERO®

FINANCIAL REPORTING, BUDGETING & ANALYSIS

Derek KrebsDerek.Krebs@msxgroup.com
Info@msxgroup.com

TODAY: Prospero Reporting: Balance Sheet, Cash Flow and Consolidated Financial Statements

Agenda:

- Consolidated Financial Statements (multiple scenarios)
- Balance Sheet report
- Statement of Cash Flow
- Tips & Tricks (Drill Method, Drill Order, Graphs, Formulas, Security, Published Reports, Report Collections, Annotations, Budgeting and much more!)
- Question and Answer (please use GoToWebinar Questions panel)



YOUR EXPERT RESOURCES FOR FINANCIAL REPORTING, BUDGETING AND ANALYSIS

Derek Krebs Derek.Krebs@MSXGroup.com